Horseheads 2030: Project Planning Update: 6/22/17

HUNT_{ENGINEERS | ARCHITECTS | SURVEYORS}

How Did We Get Here?

- August 2016 Mailing to all residents introducing Horseheads 2030 (Mid-December 2016)
- January Administrative Meetings; Mailing to all residents inviting input
- January 18, 2017 Board Workshop to report the discussion items from the administrative meetings
- January 31, 2017 Presentation to the school staff and administration
- February Department Chair Meetings
- February 28, 2017 Presentation to the public
- March Student Council Meeting
- March 16, 2017 Presentation to the public
- March 27, 2017 Presentation to the public
- April 26, 2017 Presentation to the public
- May 30, 2017 Presentation to the public





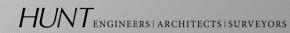
Explore Empower Excel

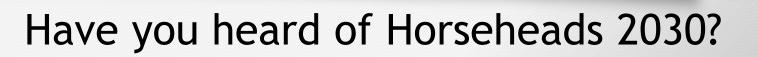
Horseheads Central School District sets the standard of educational excellence by fostering innovative thinking, curiosity, and a passion for learning to maximize the potential of each individual. We engage with our local and global communities to provide a student-centered, nurturing environment.

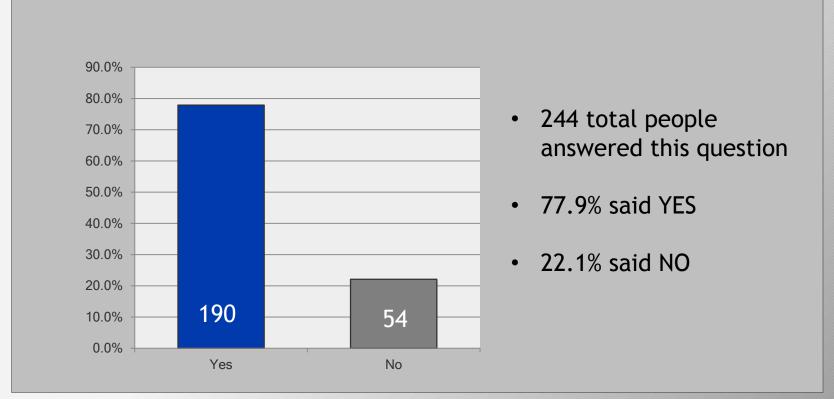
Agenda



- Survey Results May Exit Survey and On-Line Survey
- Scope Highlights: Bus Maintenance Facility
- Cost Breakdown: Bus Garage
- Scope Highlights: Elementary School(s) Priority Scope Items
- Cost Breakdown: Elementary Schools
- Scope Highlights: Middle School/Intermediate School Priority Scope Items
- Cost Breakdown: Middle School/Intermediate Schools
- Scope Highlights: Horseheads High School
- Cost Breakdown: Senior High School
- Recommended Capital Project Scope
- Future Capital Projects
- Financial Cost Impacts

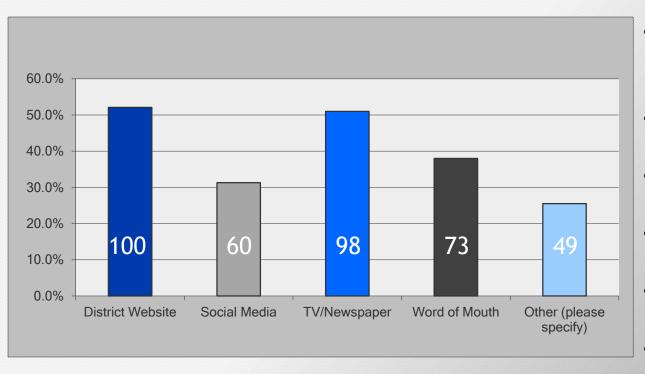






HUNT_{ENGINEERSIARCHITECTSISURVEYORS}

Where did you hear about Horseheads 2030?

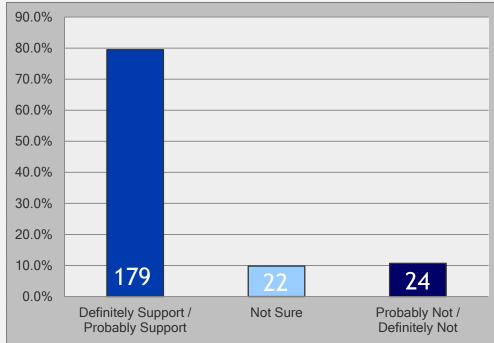


- 192 total people answered this question
- 52.1% District Website
- 9 31.3% Social Media
- 51% TV/Newspaper
- 38% Word of Mouth
- 25.5% Other

*More than one option chosen

HUNT ENGINEERS | ARCHITECTS | SURVEYORS

Would you be inclined to support or not support a capital project vote on upgrading/improving our district's schools and facilities, if it included a tax levy of 2%?



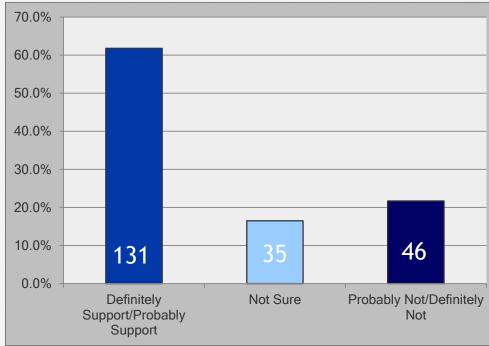
- 225 total people answered this question
 - 79.5% Definitely Support/ Probably Support
- 9.8% Not Sure

•

•

10.7% - Probably Not/ Definitely Not

Would you be inclined to support or not support a capital project vote on upgrading/improving our district's schools and facilities, if it included a tax levy of 2%-4%?

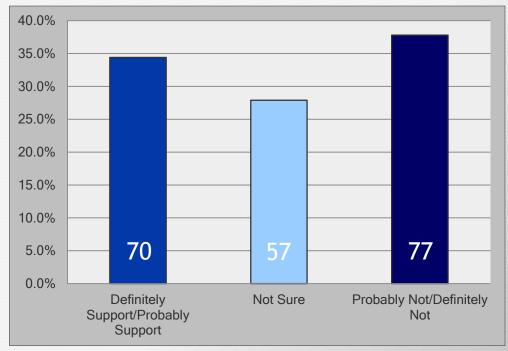


- 212 total people answered this question
 - 61.8% Definitely Support/ Probably Support
- 16.5% Not Sure

٠

 21.7% - Probably Not/ Definitely Not

Would you be inclined to support or not support a capital project vote on upgrading/improving our district's schools and facilities, if it included a tax levy of over 4%?



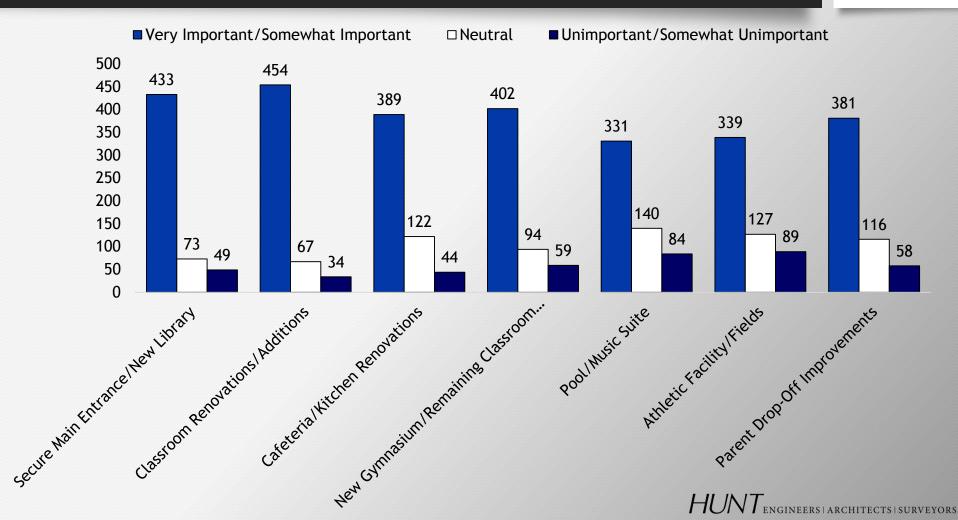
- 204 total people answered this question
 - 34.4% Definitely Support/ Probably Support
- 27.9% Not Sure

•

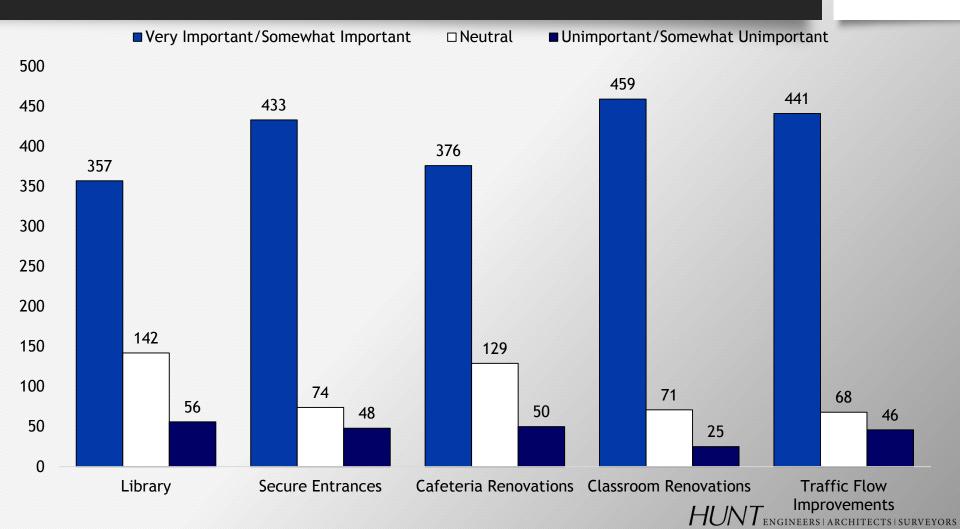
 37.8% - Probably Not/ Definitely Not

Horseheads 2030 Survey: High School

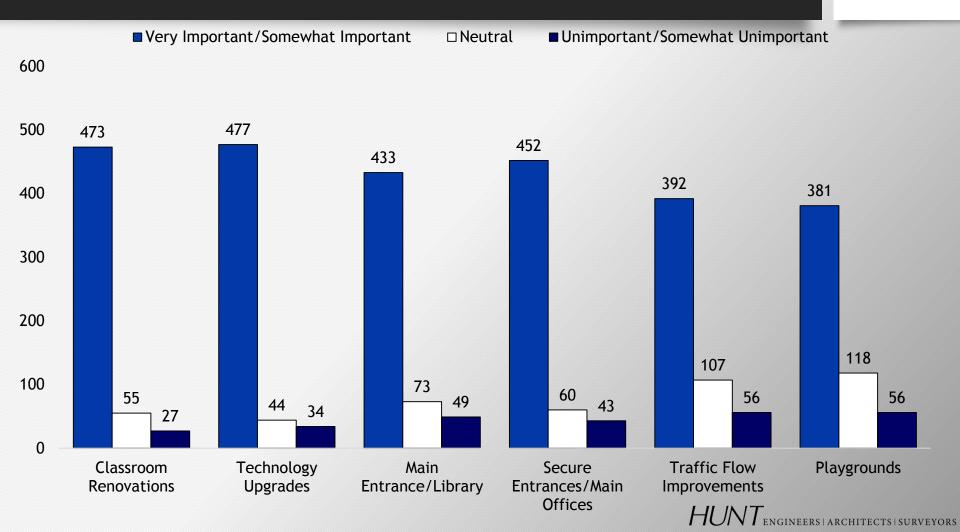




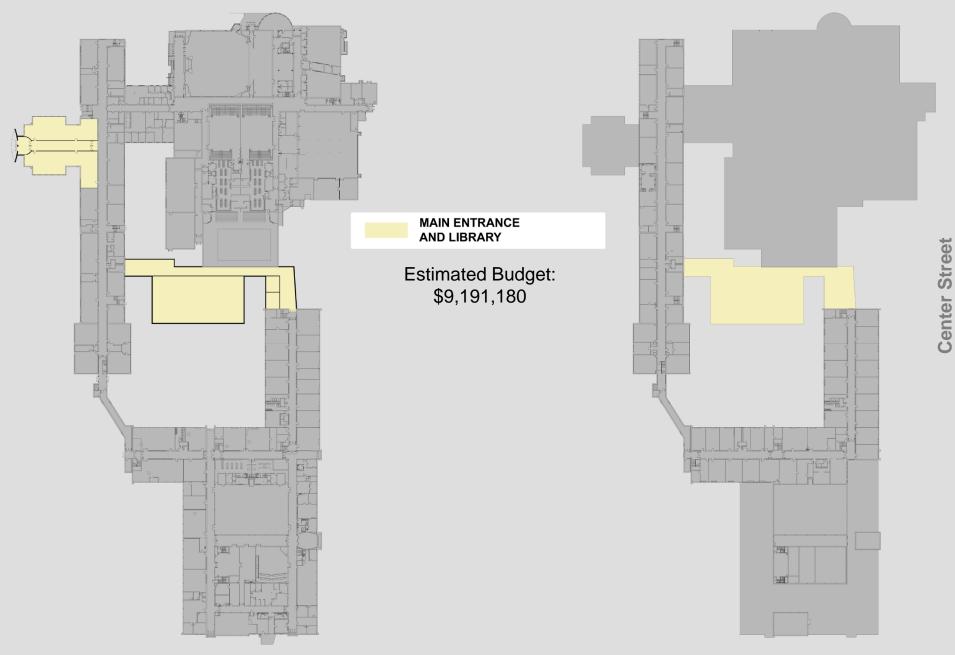
Horseheads 2030 Survey: Middle School/Intermediate Complex



Horseheads 2030 Survey: Elementary Schools



HUNT_{ENGINEERS | ARCHITECTS | SURVEYORS}



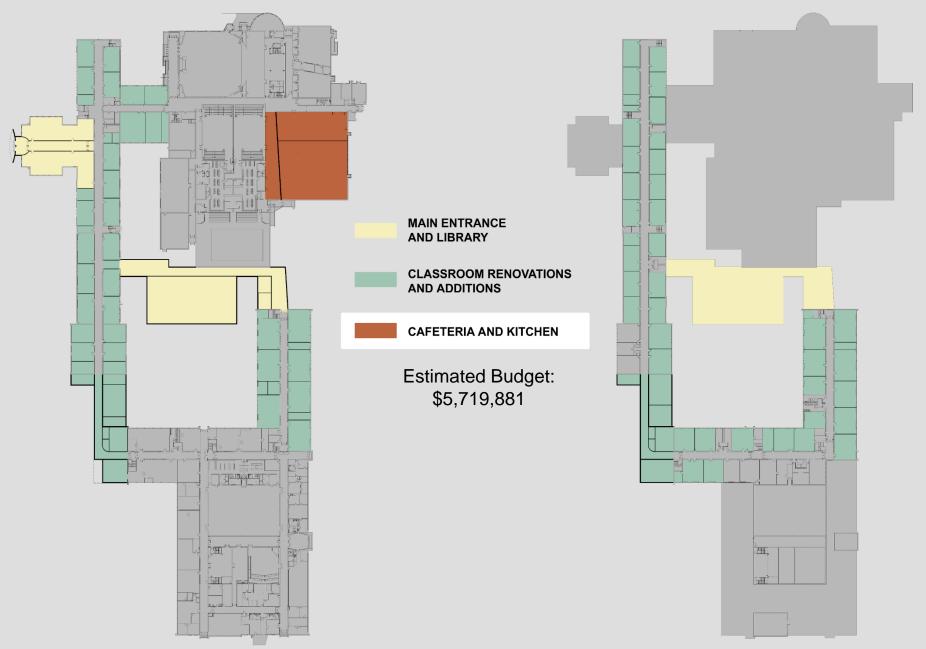
HUNT_{ENGINEERS | ARCHITECTS | SURVEYORS}



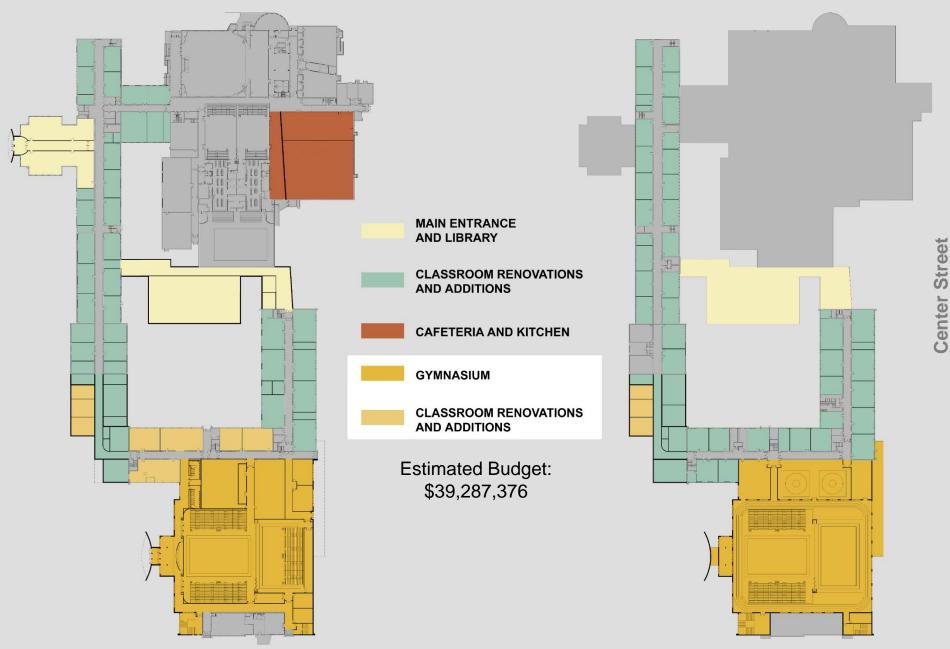
HUNT_{ENGINEERS | ARCHITECTS | SURVEYORS}

HORSEHEADS HIGH SCHOOL

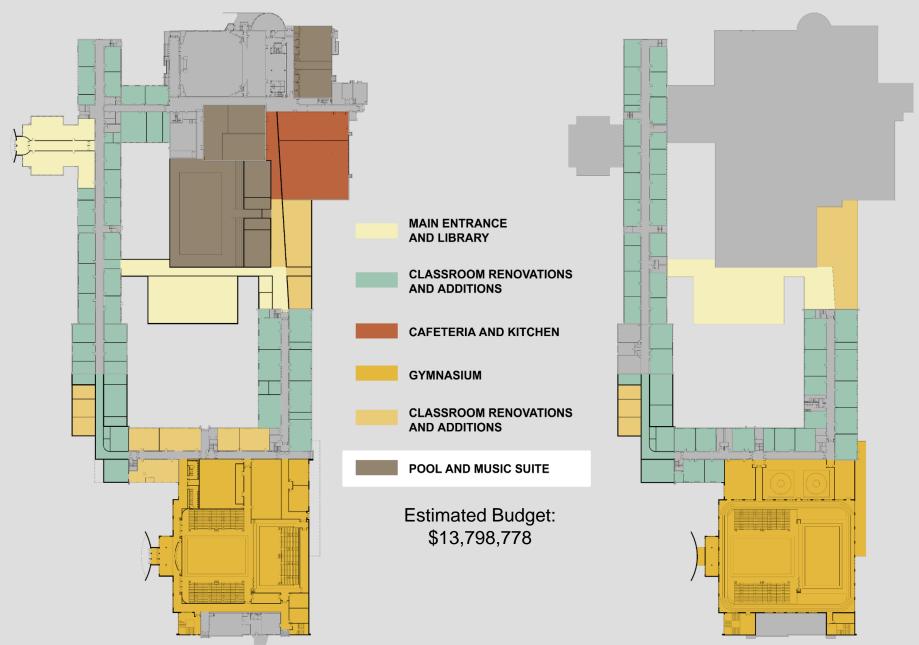
Center Street



HUNT_{ENGINEERS | ARCHITECTS | SURVEYORS}



HUNT_{ENGINEERS | ARCHITECTS | SURVEYORS}





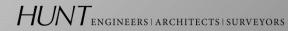




What is MCA?



<u>MCA=Maximum Cost Allowance</u> This is a complex formula used by State Education Department to calculate how much funding they will provide to a building during a set 5 year period.



Senior High School Cost Breakdown



Building	Building Construction Cost	Incidental / Site Cost	Total Cost
HS - Entrance & Library	\$7,659,316	\$1,531,864	\$9,191,180
HS - Classrooms	\$24,574,697	\$4,914,939	\$29,489,636
HS - Cafeteria	\$4,766,568	\$953,313	\$5,719,881
HS – Gym & Classrooms	\$32,739,480	\$6,547,896	\$39,287,376
HS - Pool & Music Suites	\$11,498,982	\$2,299,796	\$13,798,778
HS - Athletic Facility & Parking	\$1,298,000	\$7,680,941	\$8,978,941
HS - Repurposed Fields	\$0	\$4,066,426	\$4,066,426
HS - Parking Lot & Site	\$1,500,000	\$6,238,936	\$7,738,936
Totals	\$84,037,043	\$34,234,111	\$118,271,154
MCA Available	\$43,468,370	\$10,868,271	\$54,336,641
Difference	(\$40,568,673)	(\$23,365,840)	(\$63,934,513)

Recommended 2017 Horseheads CSD Capital Improvement Project



Bus Maintenance Facility Priority Scope Items - \$4,350,000




- Mechanical System Upgrades
- Voice Over Internet Protocol & Technology Upgrades
- Lights Upgrades
- Emergency Lighting Upgrades
- Electrical Upgrades
- Exterior Improvements
- Exterior Door Replacements
- Overhead Door Improvements
- Traffic Flow/Parking Lots





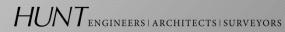






Bus Garage Financial

Building	Construction Cost	Incidental / Site Cost	Total Cost	
Bus Garage	\$1,500,000	\$2,850,000	\$4,350,000	
MCA Available	\$1,500,000	\$2,850,000	\$4,350,000	
Difference	\$0	\$0		



Big Flats Elementary Priority Scope Items - \$4,839,384



Typical Elementary School Improvements

- Roof
- Mechanical System Upgrades
- Voice Over Internet Protocol & Technology Upgrades
- Corridor Ceilings and Lights
- Emergency Lighting Upgrades
- Playgrounds
- Traffic Flow/Parking Lots
- Moisture Infiltration Issues
- Electrical Upgrades
- Exterior Improvements
- Exterior Door Replacements









Big Flats Elementary Financial

Building	Construction Cost	Incidental / Site Cost	Total Cost
Big Flats	\$3,342,820	\$1,496,564	\$4,839,384
MCA Available	\$7,429,403	\$1,496,721	
Difference	\$4,086,583	\$157	



Center Street Elementary Priority Scope Items - \$4,903,380



Typical Elementary School Improvements

- Roof
- Mechanical System Upgrades
- Voice Over Internet Protocol & Technology Upgrades
- Corridor Ceilings and Lights
- Emergency Lighting Upgrades
- Playgrounds
- Traffic Flow/Parking Lots
- Boiler Replacement





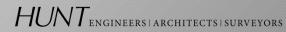






Center St. Elementary Financial

Building	Construction Cost	Incidental / Site Cost	Total Cost
Center Street	\$3,686,150	\$1,217,230	\$4,903,380
MCA Available	\$5,856,690	\$1,170,205	\$7,026,895
Difference	\$2,170,540	(\$47,025)	



Gardner Road Elementary Priority Scope Items - \$4,939,920



Typical Elementary School Improvements

- Roof
- Mechanical System Upgrades
- Voice Over Internet Protocol & Technology Upgrades
- Corridor Ceilings and Lights
- Emergency Lighting Upgrades
- Playgrounds
- Traffic Flow/Parking Lots
- Main Entrance Security
 Improvements
- Exterior Door Replacements








HUNT ENGINEERS | ARCHITECTS | SURVEYORS

Gardner Road Elementary Financial

Building	Construction Cost	Incidental / Site Cost	Total Cost
Gardner Road	\$3,330,600	\$1,609,320	\$4,939,920
MCA Available	\$7,756,364	\$1,610,097	\$9,366,461
Difference	\$4,425,764	\$777	



Ridge Road Elementary Priority Scope Items - \$5,514,900




Typical Elementary School Improvements

- Roof
- Mechanical System Upgrades
- Voice Over Internet Protocol & Technology Upgrades
- Corridor Ceilings and Lights
- Emergency Lighting Upgrades
- Playgrounds
- Traffic Flow/Parking Lots
- Electrical Upgrades
- Exterior Improvements
- Exterior Door Replacements
- Main Entrance Security
 Improvements

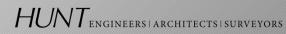













Ridge Road Elementary Financial

Building	Construction Cost	Incidental / Site Cost	Total Cost		
Ridge Road	\$3,870,750	\$1,644,150	\$5,514,900		
MCA Available	\$8,220,482	\$1,642,902	\$9,863,384		
Difference	\$4,349,732	(\$1,248)			



Middle School/Intermediate School Priority Scope Items - \$16,758,415

- Roof
- Mechanical System Upgrades
- Voice Over Internet Protocol & Technology Upgrades
- Emergency Lighting Upgrades
- Electrical Upgrades
- Exterior Improvements
- Main Entrance Security
 Improvements
- Exterior Door Replacements
- Playgrounds
- Traffic Flow/Parking Lots
- Cafeteria Expansion
- Kitchen Upgrades
- Physical Education Space
 Improvements
- MS Art Room Upgrades
- MS Technology Room Upgrades
- MS Science Room Upgrades





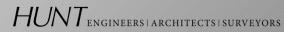






Middle/Intermediate School Financial

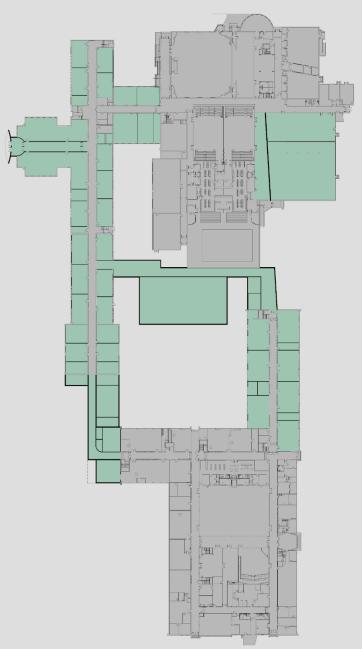
Building	Construction Cost		Incidental / Site Cost		Total Cost
MS/IS- Renovation	\$12,474,540		\$3,694,908		\$16,758,415
MS/IS - Addition		\$490,806		\$98,161	
MCA Available	\$18,318,079	\$0	\$3,747,969	\$0	\$22,066,048
Difference	\$5,352,733	(\$490,806)	(\$45,100)	(\$98,161)	




MAIN ENTRANCE AND LIBRARY

AND ADDITIONS

HUNT_{ENGINEERS | ARCHITECTS | SURVEYORS}








Project Recommendation



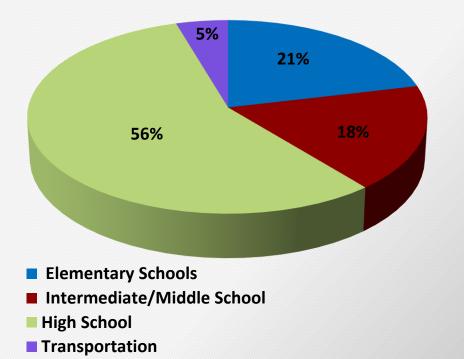
Building	Building Construction Cost	Incidental / Site Cost	Total Project Cost
HS - Reno	\$25,772,881	\$12,575,917	\$38,348,798
HS - Additions	\$12,525,700	\$2,505,140	\$15,030,840
MS/IS - Reno	\$12,474,540	\$3,694,908	\$16,169,448
MS/IS - Additions	\$490,806	\$98,161	\$588,967
Big Flats	\$3,342,820	\$1,496,564	\$4,839,384
Center Street	\$3,686,150	\$1,217,230	\$4,903,380
Gardner Road	\$3,330,600	\$1,609,320	\$4,939,920
Ridge Road	\$3,870,750	\$1,644,150	\$5,514,900
Bus Garage	\$1,500,000	\$2,850,000	\$4,350,000
Total	\$66,994,247	\$27,691,390	<mark>\$94,685,637</mark>

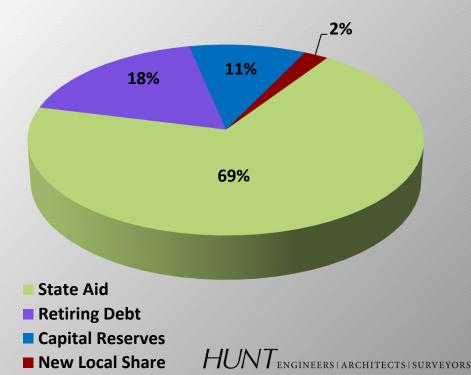


Project Funding



Revenues





New Local Share





State Aid

Retiring Debt

Capital Reserves

New Local Share

Based on the following assumptions


- Conservative estimated interest rate of 4.5%
- Conservative State Building Aid reimbursement estimates

Maximum estimated tax levy increase of 1.88%



Positive Results

- Clearly marked secure main entrances
- Eliminating the use of operating budget money for needed annual repairs
- Improved quality of district facilities and classroom for students, staff, and community
- A Centralized High School library with updated educational resources and technology
- District wide improvements for increased energy efficiency
- Improved traffic flow/parking lots at all sites
- Upgraded district wide phone system
- Completion of district wide technology upgrades
- Improved morale, efficiency, productivity, achievement and success for students, staff, and community



- 1. December (2016) Scope Development
 - a. Meetings with principals at all schools
 - b. Meetings with admin. staff
 - c. Public meeting
- 2. January (2017) Scope Development
 - a. Meetings with admin. staff
 - b. Board retreat
 - c. Staff meeting
- 3. February Scope Development / Conceptual Design
 - a. Meetings with department chairs
 - b. Public meeting
 - c. Begin conceptual design



- 4. March Scope Development / Conceptual Design
 - a. Meetings with admin. staff
 - b. Public meeting
 - c. Continue conceptual design
 - d. Prepare SED preliminary submission
- 5. April Scope Development / Conceptual Design
 - a. Meetings with admin. staff
 - b. Public meeting
 - c. Complete conceptual design
 - d. Complete SED preliminary submission



- 6. May Finalize Scope
 - a. Meetings with admin. staff
 - b. Public meeting
 - c. Finalize scope and budget for June presentations
- 7. June
 - a. Present complete scope, conceptual design and financials to the board of education
 - b. SED to complete the preliminary review
- 8. July
 - a. Board finalizes scope and budget
 - b. Board declares intent to be the lead agency for State Education Quality Review (SEQR)
 - c. Continue public information program



9. August -

- a. Board takes action on SEQR
- b. Board votes to adopt proposition resolutions
- c. Continue public information program

10. September -

- a. Continue public information program
- 11. October Tentative Public Vote
 - a. Continue public information program
 - b. Public Referendum Vote











